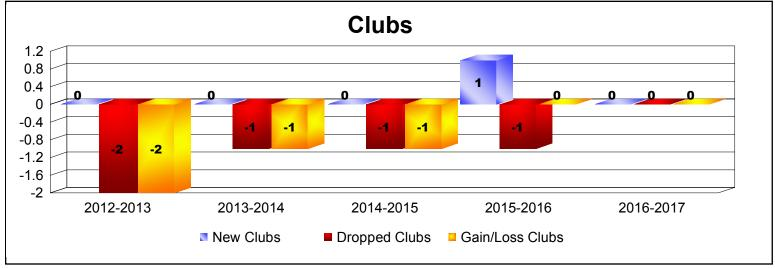
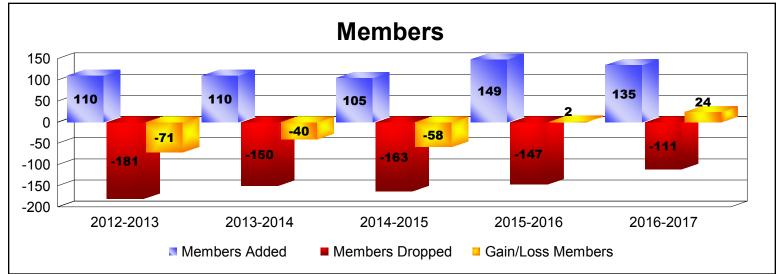
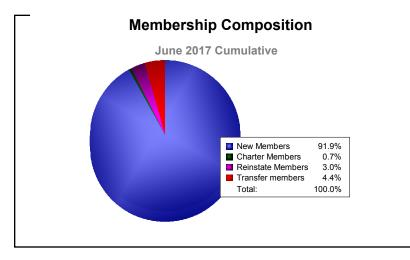
District 23 A

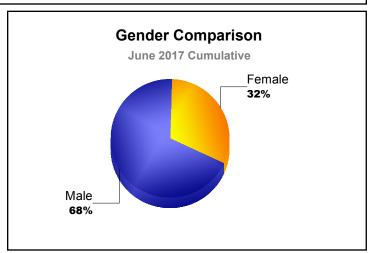
As of June 2017 Cumulative

Year	New Clubs	Dropped Clubs	Gain/ Loss Clubs	New Members	Charter Members	Reinstate Members	Transfer Members	Total Member Added	Total Members Dropped	Gain/ Loss Members
2012-2013	0	-2	-2	94	0	6	10	110	-181	-71
2013-2014	0	-1	-1	98	0	9	3	110	-150	-40
2014-2015	0	-1	-1	91	1	9	4	105	-163	-58
2015-2016	1	-1	0	97	21	3	28	149	-147	2
2016-2017	0	0	0	124	1	4	6	135	-111	24
Average	0	-1	-1	101	5	6	10	122	-150	-29









MBR0065 Page 1 of 1 7/21/2017 12:48:38PM